



Agenda

- 1. Dashboard
- 2. Troop Virtual Booth Link
- 3. Orders Tab
- 4. My Troop Tab
- 5. My Troop Orders Tab
- 6. Cheers Tab
- 7. Virtual Booth Tab

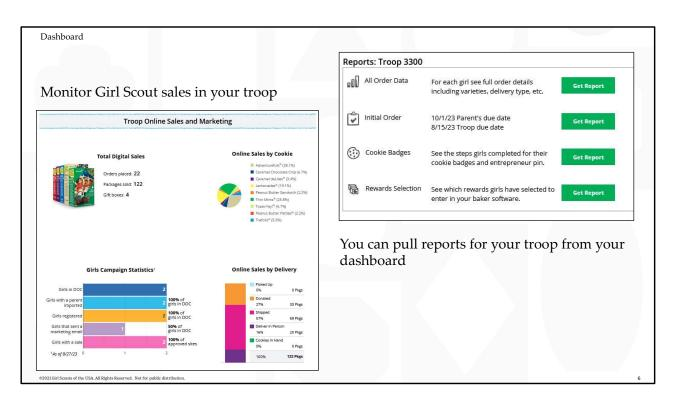


girl scouts					Yo	/ Account Log Out u are viewing as: pop_3300 of Service Unit 601
	Dashboard	Orders	My Troop	My Troop Orders	Cheers	Virtual Booths
girl scouts	33				In	u are viewing as: <u>oop 3300 of Service Unit 601</u> × Site Lead of Troop3300 S.
	Dashboard	Orders	My Troop	My Troop Orders		Parent of nsssaA e. Troop 3300 Troop 3300 of Service Unit 601


Troop Volunteers can easily toggle between their roles, directly from the dashboard using the drop-down arrow under the role they are currently logged in as.



- Your Digital Cookie Dashboard has information that helps you support your Girl Scouts and their parents in their Digital Cookie sales.
- All appointed Troop Leaders and Cookie Volunteers for the troop should have access to this Dashboard when they login to Digital Cookie.
- The dashboard has five sections. The top half has:
 - 1. Troop Virtual Booth Info (more information on a later slide)
 - 2. Pending Virtual Booth Orders
 - 3. Troop Rewards Deadline
 - 4. Troop Online Sales and Marketing + Troop Goal Progress




- View the sales for the girls in your troop from your dashboard, it's a great way to make sure they are actively participating in reaching their customers.
- You have four reports to view that can help you manage your girl's Digital Cookie activity.
 - All Order Data will show you details on every order for every girl.
 - *Initial Order* (If applicable) will show you the initial paper order card entry by the parents to allow you to compare what is in the baker software if desired.
 - *Cookie Badges* will let you know if girls are completing any of the Cookie Business badges and/or the Family Entrepreneur Pins. Encourage them to complete these with their families to increase their cookie program learnings!
 - *Rewards Selection* will be helpful if your council enabled girls to select their rewards in Digital Cookie. You simply pull this report and enter their choices in to the baker software without needing to track down each choice for each girl in the troop.



Troop Virtual Booth Links Setting up your Troo	op Virtual Booth Site	
Step 1: Click Start		Step 2: Enter troop Zip Code and select a Troop site lead.
Troop 4187 Digital	Cookie [®] Platform	New! Troop Cookie Site
New Troop Cookie Site A troop cookie site can increase sales. To begin, the troop zp code and site dammast be entered Iters: Learn more Iters: Start	Bits list updated 7/28/23 8/45 PM COT	A troop cookie site can increase sales. To begin, the troop zip code and site lead must be entered first. Learn more Edit Details Troop's zip code * required The zip code is used in the Cookie Booth locator. Troop site lead * This person sets up the troop cookie site. Cancel save
©2021 Girl Scouts of the USA. All Rights Reserved. Not for public distributi	on.	• • • • • • •

- Your Troop Virtual Booth links will help your troop make sales online instead of, or in addition to, your regular in person cookie booths. When you set up your Troop Virtual Booth site, there may be two links you can use, depending on your council's settings. These links will let your troop reach new customers in your local community and beyond.
- Setting up your Troop Virtual Booth Site
 - Step 1: The first time a leader or cookie volunteer for the troop logs in to their volunteer role in Digital Cookie, they will see a place to begin the process to have a troop virtual booth link. To begin, click the "Start" button.
 - Step 2: You will be asked to enter a zip code for your troop. Enter one that is representative of the majority of the girls in your troop
 - You will also select a name from the drop down of one of the volunteers from the troop to serve in the role of "Troop site lead". The Troop site lead will be responsible for working with the girls in the troop to set up their site and approving orders.



If you assigned yourself to be the troop site lead, your dashboard will be updated with a Set up your site button. If you have assigned another troop cookie volunteer to be the troop site lead, the next time they log into Digital Cookie they will see the new role in their role selector drop down.

To begin setting up the troop site, click set up your site.


	Troop Virtual Booth Link View Safety Video/Approve T Conditions/Safety Pleo		Select View/Activate Girls
<pre>End End End End End End End End End End</pre>		Click te Continue button will turn green Scouts	Digital Cookie Registration Apdier nov 090 not applicable in bight Conce being the consist for hight Conce being the consistence of the hight Conce being the hight Conce be
	<section-header><section-header><section-header><text><text><text><text><text><text><text></text></text></text></text></text></text></text></section-header></section-header></section-header>	Preferred First Name for troop to avoid	Troop12399 Site Pintered First Name* Troop1239 Water And State State

The site lead will then need to complete the registration process as if the troop were a new Girl Scout by possibly watching the safety video (*depending on role and prior logins*) and accepting the terms & conditions and Girl Scout pledge, plus activating the account.

It is important to leave the Preferred First Name as it appears so that your Troop URL is correct. If there is an issue with the troop number, please contact your Council Customer Care to resolve before proceeding.

After that, the Troop Site Lead will use the "Site Setup" to work with the Girl Scouts in the troop to create their message and photo/video. It functions the same way as the Girl Scouts' Site Setup.

Once the site is published and the council's sale is live, the troop will have two links to use if they wish for the cookie season.



Troop Virtual Booth Link

From your Troop Dashboard, you may see two links available for your troop. The top link is your Troop Virtual Booth Link.

This link will function the same as any Girl Scout's link with Shipping, Donation, Delivery and In Hand (on the app) as options that customers can use when enabled by your Girl Scout Council. You can turn delivery off for the troop link the same way a caregiver can turn delivery off for their Girl Scout.

If pickup is an option in your council, this link will enable customers to select pickup orders as a delivery type.

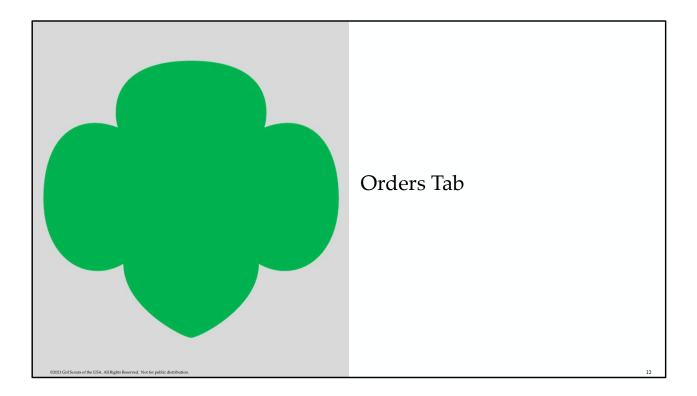
Troop Ship Only Link

The Troop Virtual Booth link is available if you need a shipped/donated only link.

This link will only allow customers to purchase Shipped and Donated orders. This link will be sent to the National Girl Scout Cookie Finder beginning National Girl Scout Cookie Weekend. (CONFIRM THIS FOR YOUR TROOPS to be sure it hasn't changed)

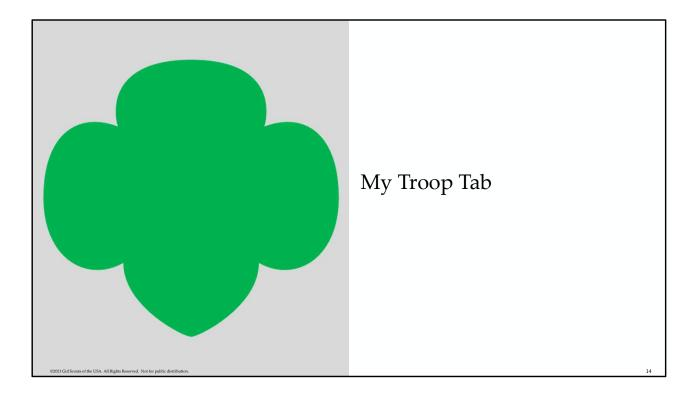
Once your site is set up and published, there is nothing additional you will need to do in order to have your Troop Ship Only link appear to customers coming to the cookie finder to find a troop near them to purchase cookies from.

All purchases on either Troop Virtual Booth Link will appear in your troop records in your baker software.



girl scouts Dashboard Orders My Troop Link My Troop Graders My Troop Link My Troop Bashboard Customer Information Search for Orders Order # 05748274 Date Range Torder status (choose an option Payment Status Customer Information Pione Status Customer Link Pione Status Customer Link Status Customer Link Status Customer Link Status Customer Link Status	Girl/Parent ne Council Nam	Organization Southern Arizona
Searching for o Orders Orders Order do Orders Order Status Choose an option Order Status Order Status O	rders Girl/Parent ne Council Nam	e Southern Arizona
Search for Orders Customer Information Order # 05748274 First Name Girl First N Date Range to Last Name Girl Last N Order status Choose an option Phone GSUS Payment Choose an option Site Site	Girl/Parent ne Council Nam	e Southern Arizona
Search for Orders Customer Information Order # 05748274 First Name Girl First N Date Range to Last Name Girl Last N Order Status Choose an option Phone GSUS Payment Status Choose an option Email Site	ne Council Nam	e Southern Arizona
Order # 05748274 First Name Girl First N Date Range to Last Name Girl Last N Order status Choose an option Phone GSUS Payment Status Choose an option Email Site	ne Council Nam	e Southern Arizona
Order # 05748274 First Name Girl First N Date Range to Last Name Girl Last N Order status Choose an option Phone GSUS Payment Choose an option Email Site		
Order Status Choose an option Phone GSUS Payment Choose an option Email Site	ne Council Cod	e 608
Payment Choose an option The Email Site		
Status Choose an option Email Site	ID SU Nam	e SU601
Parent E	RL SU II	0 601
	ail Troop	# 3300
Orders Pending Validation See List		Export to Excel
	ment Status 🌲 Girl Name 🛛 🍦 Council Na	
05748274 08/23/23 00:13 In-Person Delive Lilo Pelekai \$45.00 Processing Pa Showing 1 to 1 of 1 entries	ment Captured Troop3300 Site Southern A	
snowing i to i ori entries		Previous 1 Next Last

- The "Orders" tab allows you to lookup individual orders.
- Start by navigating to the "Orders" tab on your troop dashboard. If it is a lighter color or you can't click on it, your council has not enabled it and you will need to consult your council to make any customer refunds.
- Once you are in, you can look up the order a few different ways. Select one of the lookup options, selecting more than one can cause the results to not appear properly. The recommended lookup options are: Customer Order #, Customer Email address, Parent Email Address, Girl Name (first and last), or Customer Name (first and last, min 2 letters)



	Dashboard	Orders My Troop	My Troop Orders Ch	eers Virtual Boo	ths	
		Trc 1	300			
Troop Cool Last Updated:	kie Sales 8/22/23 6:00 PM CDT	Troop goal 535 sold / 0 troop 535 package	p goal not set	Quick Links	Report	
GIRL	NAME PACKAGES SOLD / GOA		ORDERS TO APPROVE		4	1
Coaaa nviv	ruaav 0 / 100	Yes, Published	0 orders	see details 🐱		-
hkkkeeeC e	erGee 0/0	No, Not Published	0 orders	see details 🐱		
hThssT ese	25 / 100	Yes, Not Published	0 orders	see details 🐱	Delivery change	
KitKK obbn	nsbob 0/50	Yes, Published	0 orders	see details 🐱		
eeAlee ggg	sis 277 / 500	Yes, Published	0 orders	see details 🐱		
oaDokk liai	igeadlg 18 / 100	Yes, Published	0 orders	see details 🐱		
orMogo aE	67 / 200	No. Not Published	0 orders	see details 🐱	Delivery change	A R. GC
nsssaA edi	Aeaa 5 / 150	Yes, Published	0 orders	see details 🐱		
NVNN hgne	eange 0 / 60	Yes, Published	0 orders	see details 🐱		× .
Total: Girl :	sales 418 / 2460					- 8
Troop 3300	5 117/1000	Yes. Published	0 orders	see details 🐱		-
Total: All sa	ales 535 / 3460					- B

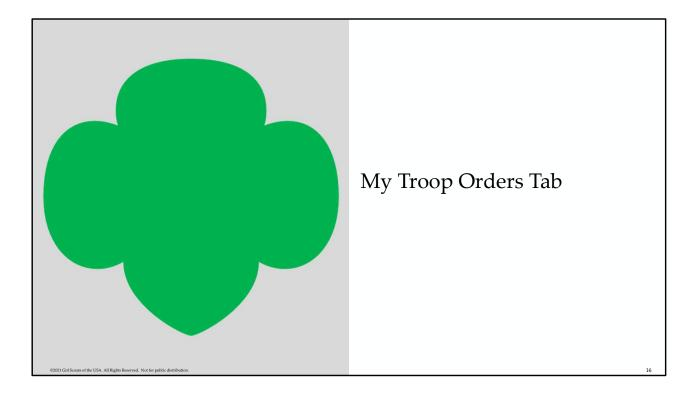
"My Troop" tab allows you to see how each girl in the troop is doing in her Digital Cookie Sales and if she has turned off delivery or any varieties.

Troop Goal: This pulls the troop goal set in the baker software and measures the troop's progress towards that goal. If the goal has not been set yet, it shows total troop's sales to date.
 Cookie Site: If the Girl Scout's site is published, click on the link to be taken to their customer

facing site. If it shows as Not Published, offer to help the family to get started and see sales roll in. 3.Orders to Approve: If your council has In-Person Delivery available, this will indicate if the family has any orders that need approving.

4.See Details: Clicking "See Details" will bring up details on the girl, her orders, her email marketing to customers, and if her parent has turned off delivery or any varieties (if available in your council). You may also see "delivery change" to note if any family has turned off delivery or cookies.

5.If your troop link has been published you will see what the goal is for the Troop ##### "girl", you can click the link to go to the troop site and you can see any sales that have come in for the troop link.




	Digital Cookie Orders to Deliver
Digital Cookie Orders to Pick Up	Running a Good Business
	Keep track of what's been ordered, when it's approved, and when it's delivered.
Running a Good Business Keep track of what's been ordered, when it's approved, and when it's picked up.	1 Orders to approve for delivery in person Cick on a name to see all the details about the order. Then "Approve" or "Decline" the order.
4 Orders to approve for pick up	
Click on a name to see all the details about the order. Then "Approve" or "Decline" the order.	Select all Approve Order Decline Order Show 5 Items V
Select all Approve Order Decline Order	Order # Cookie pkgs Paid by Deliver to Delivery Address Order Date Days left to Approve
Select all Approve order Decline Order	05748274 9 Ulo Pelekai Lilo Pelekai 1231 Upas St, San Diego, 8/23/2023 4
Order # Cookie pkgs Paid by Deliver to Delivery Address Order Date Day:	Need Help?
2766 E Ery Blud Clarr	
a vista, Az	Digital Cookie Online Orders
05748537 6 Zoe Wright Zoe Wright 3756 E Fry Blvd, Slerr 8/24/2023 a Vista, AZ	
	4 Completed Digital Cookie Online Orders
Orders to pick up (x on a name to mark when the cookles were picked up. ()	Select all Add to Customer List Export 🗸 Show 10 Items 🗸
Select all Order Picked Up Export Orders	Paid by Order # Cookie pkgs Order Date 🕦 Order Type In Customer List
	View Mindy Guevara 05344643 5 8/9/2023 Pick Up
Show 5 Items 🔗	View Minde Guerran 05344639 2 8/9/2023 Donated V
Order # Cookie pkgs Deliver to Delivery Address Order Date	View Mindy Guevara 05344639 2 8/9/2023 Donated ✔
Order # Cookie pkgs Deliver to Delivery Address Order Date	Mindy Guevara U3344039 Z privAUCS Udinated V View Mindy Guevara 05344037 Z 8/9/2023 Pick Up

This tab works the same as the Girl Scout orders tab.

- You can approve/decline orders Girl Scout delivery orders as well as pick up orders.
 - When you approve a pick up order it moves down to the Orders to pick up section.
- Here you can pull a list or find additional details on each order to prepare them for pick up.
 Once they are picked up, you can mark them as such in this section as well.
- Once the order is complete it moves down to the bottom "completed" section, where you will find shipped and donation only orders placed for your troop.
 - The greyed-out orders are canceled/declined orders.

Slide 17

GM0 Note to council: You can bring over slides for approving orders, if necessary, found in the caregiver training. Guevara, Mindy, 2023-09-01T23:14:39.504




D	You can send Chee		
ALCONT OF	CAN S	AL AV	Bose -
Cheer on the membe	end a Cheer to Girl Scouts in your Tr ers of Troop 3300! working hard this cookie season. Send your troop members some		Choose a Message Choose a Picture Preview your Cheer You're avecome Y You're aveco
Q Search for a Troop Mer	nber: Search		
TROOP MEMBER	GOAL PROGRESS 🛦		
Hyyaiii	0%	Pick a cheer to send 🗸	Click the drop down next to the Girl Scout to view the message and
Соаза	0%	Pick a cheer to send 🗸	picture options, then preview and send your Cheer to that Girl Scout.
Ava	0%	Pick a cheer to send 🗸	
Sam	55%	Pick a cheer to send 🐱	
Hellena	0%	Pick a cheer to send 🐱	
	25%	Pick a cheer to send 🗸	

Troop Volunteers can send the Girl Scouts in their troop cheers the same way the troop members can send them to each other. The difference is that girls can't cheer back to volunteers.

Step 1: You can "Send a Cheer" from the button on the dashboard or the "Troop Cheers" tab. Step 2: In the Cheers module, volunteers can see the Girl Scouts in their troop and the percentage of sales towards them reaching their goal.

They can select the "Pick a cheer to send" drop down next to the name of the Girl Scout they wish to cheer.

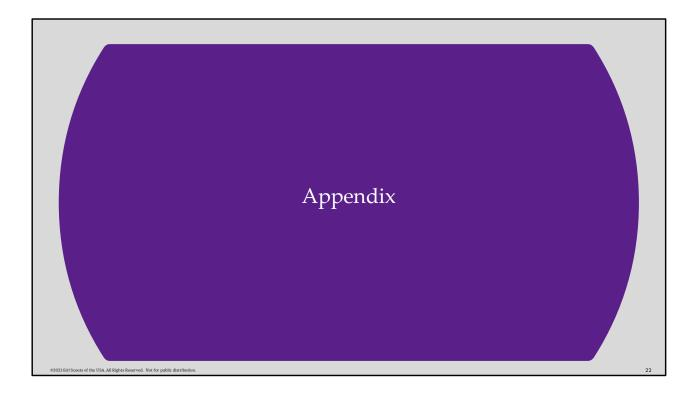
Step 3: Volunteers will see a choice of .gif images and short messages they can send. As they select the message and image they will see a preview of the cheer and then can click "Send this Cheer." The Girl Scout will then be able to see the Cheer on her dashboard. Girl Scouts are unable to send a Cheer back to volunteers or customers.



Virtual Booths Tab	
girl scouts	My Account Log Out You are viewing as: Troop 3300 of Service Unit 601
Dashboard Orders My Troop	o My Troop Orders Cheers Virtual Booths
Booth Pick Up	Add pick up to the booth Gin Scout Council Office 4930 Cornell Rd
Give customers an option to pick up cookies at a booth.	09/09/2023 04:00 PM - 06:00 PM
An contained star operation part operations are a contained and the for customers to see the section of the sec	Set the start and end dates to determine when customers will see this pick up location as an option in your Tropo Cooke Link checkou. Consider an ending date that will give your enough them to approve and gather all orders for pick up for this booth. Girl Scout Council Office Determine the pickou and date and date and date and date and date and date CANCEL ADD TO MY LIST Your list of pickup booth locations
Cookie Booths the troop has signed up for in your baker system	1 Available Booths Sort by: Show Name 6 Items Girl Scout Council Office 08/28/2023 - 09/17/2023 4930 Connell Rd 08/28/2023 - 09/17/2023 cincinati OH, 45242 09:00 PM - 09:00 PM Edit pick up dates Delete booth pick up
	21

Your Virtual Booths tab is a place where you can add the option for customers to place an order online and pick it up at your troop's upcoming cookie booth.

- To activate that option for your troop customers, there are just a few steps to set up that option using the cookie booths you have signed up for.
- Start by selecting an existing cookie booth from your list by clicking on "Add pick up option"
- Once you have selected a booth to add a pickup option for customers to, you will need to enter a few details about when the customer will see that pickup location as an option.
- NOTE! Consider ending that option 12-24 hours before the booth sale will begin so you have time to review and approve all orders. If you have concerns about inventory for pickup orders, consider ending the option even earlier so you can secure the necessary product for the orders.
- If you need to edit or delete your pickup locations, you can view your list of pickup locations and edit or delete them.
- **Important!** If you cancel a booth in the bakers system, you must delete the booth from here so customers can no longer select it as a pick-up option.
- Check your orders tab for any orders that were scheduled to be picked up and make alternate arrangements or cancel and refund them





Getting to Registration Success	
	Help with Log In
girl scouts	Registration email
Log in to Digital Cookie Image: Cookie	You must citic the access link in your Digital Cookie registration email to light not the first time and prefere set up for Digital Cookie. Gee our privines space 13.1 in the space 15 minutes to precise the email. Check your span fielder son. Provide the registration link and your email is not recognized, check if registration has same for your check an equitation will be able to self-register. (See our lips whereas steps 4-7). > Orack if registration has started for your troop. Problems with email address The remail you're trying to sign in with may be different than what the council supplied. > Orack if registration has started for your Problems with password / too many attempts, locked out Hyour face shows your password / too many attempts, locked out Hyour face access could form too many login attempts, go to the log in screen and try to log in 1 how starts to login.
	It's still not working contact customer support
Check spam/junk/promotions inbox for an email from "Girl Scout Cookies"(email@email.girlscouts.org)	Request a registration email
Click "Need help to log in" link	

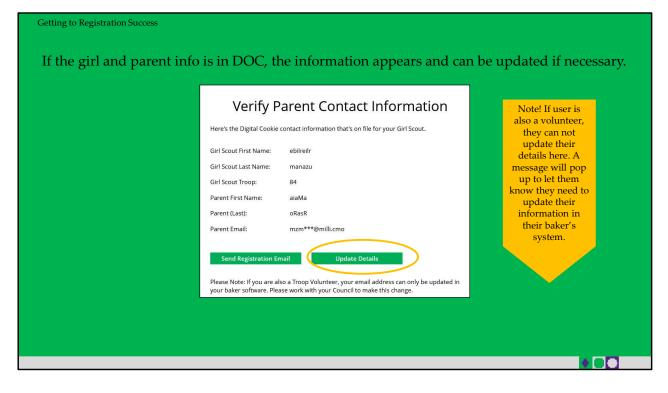
- In order to receive a Digital Cookie registration, a Girl Scout must be registered for the current membership year and the Girl Scout council will need to have the correct email address on file for her primary caregiver. If you have opted out of receiving emails from the council, skip to Step 4.
- Step 1: Check your junk/spam/promotions inbox one more time for an email from "Girl Scout Cookies" (email@email.girlscouts.org) with the subject "It's time to register your Girl Scout for Digital Cookie!". If you do not see the email, follow these steps to get registered for Digital Cookie.
- Step 2: Go to digitalcookie.girlscouts.org and click the "Need help to log in" link.
- (For best results, use the most up to date web browsers)
- Start by clicking on the "Request a Registration Email"

Getting to Registration Success	
If not on file, user gets error message. Can check what's in the system for them.	Check if Registration has Started for Your Troop Cookie season timelines vary by council. Check if Digital Cookie registration is open for your troop. The list below shows councils that are currently getting set-up for Digital Cookie.
Request a Digital Cookie Registration Email	What council is assigned with a set of the s
Enter the email address you have on file at Girl Scouts and we'll send you a Digital Cookie registration email. It can take up to 15 minutes to receive the email. Email temp123@gmail.com The email you entered is not recognized. Parents, check the email address that's on file for you. For others, click here for help. Cancel Submit Your reset email should be delivered within 15 minutes, but some email providers may take a few hours. If you have checked your spam folder and still don't have your email. Contact customer support	Select your council from the drop down.
	🔶 🗨 💭

- Enter the email address that you used to register your Girl Scout. If your email is in the system, you will get a message letting you know that you have been sent a registration email and you will receive it within 15 minutes.
- If you get a red message: "The email you entered is not recognized" and you think your Girl Scout is a registered Girl Scout member with your local council, you can choose "check the email address that's on file for you"
- You will be taken to a new screen where you will select your Girl Scout Council from the drop down.

Getting to Registration Success	
Enter Girl Scout name and troop number Look up Parent Contact Information	
Digital Cookie registration has started for your troop. You can check the parent contact information that's on file for your Girl Scout. If you don't know the troop number, please contact your troop leader or council for assistance. What council is assigned to your Girl Scout's troop All fields required Name Girl Scout First Name Girl Scout First Name	If information provided doesn't match anything on file, a message pops up.
Girl Scout Last Name Girl Scout Troop Number Cancel Search	The information that's on the for your Gill Scoul, if you don't know the troop number, please The information you entered could not be matched in the council Digital Cookie records. Please check the data and try again. If the problem continues, your Girl Scout's information may not yet have been imported into Digital Cookie. Please contact your council or Troop Leader for assistance.
	Close

- Then enter your Girl Scout's first name, last name, and troop number.
- If your Girl Scout's information is not in the system or not in the system the way you entered it, you will get a message letting you know you will need to contact your council, Troop Leader, or Customer Support for assistance.



- If the Girl Scout and her primary caregiver information is loaded into the Digital Cookie system, you will see the information in order to verify that it's correct.
- If the information is correct, you can send a registration email knowing what email address you should use to look for the email.
- If the primary caregiver information is incorrect, click on the "Update Details" button.
- NOTE: if you are also a cookie volunteer you will need to update your email address in the baker software.

•	s and submit the changes. Counc Parent Contact Information	il needs to approve the updates.
• Any updates to parent inf	ormation will be reviewed by the council as a security step. An date and a registration email will be sent to you. ebilrellr All fields required manazu 84 mm/dd/yyyy alaMa oRasR	Your email address is associated with these Girl Scouts: arar hmmht, avvOll himi. The parent contact information for all of these girls will be updated with your changes. After the council review, you will receive an email confirming the update. This review can take 3-5 business days. Cancel OK, Submit Warning if more than one girl will be updated
Cancel	Submit	

- To update your information, you will need to enter your Girl Scout's Date of Birth as a security measure, then you can update your name and/or email address.
 - If the Girl Scout is imported but her caregiver information is not on file, you can add the caregiver information.
- You will get a success message once you submit your changes; if more than one girl is associated with the email, you will receive the message that all accounts will be updated.
- Your council will then review the updates and approve or reject the updates. You will receive an email notification when they have completed that step.